

36(11): 26-35, 2021; Article no.ARRB.76767 ISSN: 2347-565X, NLM ID: 101632869

# Agromorphological Characterization of a Collection of Senna obtusifolia (L.) in Burkina Faso

Haoua Nacambo <sup>a\*</sup>, Kiswendsida Romaric Nanema <sup>b</sup>, Boureima Sawadogo <sup>b</sup> and Mahamadou Sawadogo <sup>a</sup>

 <sup>a</sup> Laboratory of Biosciences, Training and Research Unit in Life and Earth Sciences, University Joseph KI-ZERBO, 03 BP 7021 Ouagadougou 03, Burkina Faso.
<sup>b</sup> Higher Institute for Sustainable Development, University of Fada N'Gourma, BP 54 Fada N'Gourma, Burkina Faso.

### Authors' contributions

This work was carried out in collaboration among all authors. Authors MS and KRN designed and wrote the protocol of the study. Author HN performed the statistical analysis and wrote the first draft of the manuscript. Authors BS and HN set up the trial, managed the analyses of the study and managed the literature searches. All authors read and approved the final manuscript.

### Article Information

DOI: 10.9734/ARRB/2021/v36i1130447 <u>Editor(s):</u> (1) Dr. Paola Angelini, University of Perugia, Italy. <u>Reviewers:</u> (1) Mehmet Sezgin, Çankırı Karatekin University, Turkey. (2) Durmus Cetinkaya, Cukurova University, Turkey. Complete Peer review History, details of the editor(s), Reviewers and additional Reviewers are available here: <u>https://www.sdiarticle5.com/review-history/76767</u>

**Original Research Article** 

Received 12 September 2021 Accepted 24 November 2021 Published 27 November 2021

# ABSTRACT

**Aims:** Senna obtusifolia (L.) is an important wild herbaceous species for subsaharan Africa population. It is used in human food and traditional medicine to treat several deseases. In Burkina Faso, despite its potentialities, this species is of a little interest in scientific research. The aim of this study is to provide a good knowledge of the genetic diversity of this species.

**Study Design:** The experimental design used was a randomized Fischer block type with three replications.

Place and Duration of the Study: The study was carried out at Gampéla during 2018 rainy season.

**Methodology:** Seventy (70) accessions of *Senna obtusifolia* were used for the evaluation of agromorphological variability. A total of twenty-seven (27) quantitative traits were studied.

**Results:** The study revealed the existence of a great variability within the studied collection. Among the twenty-one (21) traits used for the analysis of variance (ANOVA), seventeen (17)

variables significantly discriminate the accessions. A high heterogeneity was observed for the number of leaflets of the three first leaves and the number of floral pieces. In addition, significant correlations were observed between several variables. Indeed, the number of primary branches was positively correlated with the number of fruits per plant (r = 0.483), the number of grains per plant (r = 0.352) and the leaves biomass (r = 0.279). However, the number of days at flowering (NJF) is negatively correlated with the number of primary branches (r = -0.281). The variability obtained was structured in three groups. The third group is composed of accessions with the best agronomic performance that could be used in future breeding program.

**Conclusion:** A high agromorphological diversity of *Senna obtusifolia* was observed and could be used in a breeding program.

Keywords: Senna obtusifolia; sicklepod; agromorphological variability; interest traits; Burkina Faso.

# 1. INTRODUCTION

Senna obtusifolia (L.) commonly known as sicklepod or «pistache marron ou casse fétide» in French, is a herbaceous plant with food, nutritional, medicinal and economic potential. Indeed, its leaves are used as vegetable in Africa as well as in Asia [1,2]. Moreover, according to the chemical composition given by [3], this contains more species iron. calcium. phosphorus, vitamin C and protein than Amaranthus hybridus and Hibiscus sabdariffa. Its leaves, its seeds and its roots are used to treat diseases such as night blindness, hepatitis, ulcers, stomachaches, venomous insect bites, etc. [4]. "Kawal" made from the leaves of Senna obtusifolia, generates important income for women and thus contributes to the valorization of plant resources and food security of the population in Tchad [5]. Moreover, it is propitious to local climatic conditions. Despite its socioeconomical importance, very few studies have been carried out on Senna obtusifolia in Burkina Faso. No collection at the national level has yet been carried out on this species. According to [6], the lack of knowledge about the species is one of the factors that dangerously threaten their existence. It is therefore necessary to study the genetic diversity of Senna obtusifolia in order to provide a better knowledge for its promotion, its valorization, and its conservation.

This study is meant for answering this concern. The main objective of this study is to contribute to the knowledge of the agromorphological variability of the species. This study especially aims at : i) identifying the quantitative characters that discriminate the accessions ; ii) identifying the different correlations between the studied characters; iii) establishing the level of agromorphological variabilitv and iv) establishing structure of the the agromorphological variability.

### 2. MATERIALS AND METHODS

### 2.1 Plant Material

The plant material is composed of seventy (70) accessions of *Senna obtusifolia* (L.) collected in 5 provinces of the 3 agroclimatic zones in Burkina Faso in 2017 by the genetics and plant breeding team of the university Joseph KI-ZERBO.

### 2.2 Experimental Site

The agromorphological characterization was conducted at the experimental station of Institut de Développement Rural (IDR) at Gampèla at 12°15' North latitude and 1°12' West longitude. The site is located in the North Sudanian domain and is characterized by an annual rainfall ranged between 600 and 900 mm [7]. This site received 854.3 mm of water during 2018 rainy season between July to October.

The soil texture is predominantly sandy loam with 32.5% fine silt, 23.98% coarse silt, 21.32% fine sand and 3.2% coarse sand. The organic matter content was 0.741% and the total carbon and total nitrogen content was 0.430% and 0.034% respectively, with a C/N ratio of 13%. The exchange capacity was 6.4 with a saturation rate of 63%. The pH of the soil was 5.69 [8].

### 2.3 Experimental Design and Cultivation Practices

The study was carried out in a randomized Ficher block with three replications. Each accession was sown in rows of 4.5 m long with spacing of 0.5 m. The plots was fertilized with organic manure at the rate of five (5) tons per hectare. Weeding was carried out when it's necessary in order to fight against weeds.

# 2.4 Data Collection

The variables used in this study were selected based on agromorphological characterization studies conducted on leafy vegetable species such as *Solanum aethiopicum* [9], *Corchorus olitorius* [10] and *Cleome gynandra* [11].

A total of twenty-seven (27) quantitative variables were measured. This is the number of days to emergence (NJL), number of days to flowering (NJF), plant height at maturity (HPM), stem diameter (DTG), number of primary branches (NRP), leaf length (LOF), small leaflet length (LOf1), large leaflet length (LOf2), small leaflet width (LAf1), large leaflet width (LAf2), number of leaflets per leaf (NFO), petiole length (LPE) and leaves biomass (BIO) mesured on vegetative parts of the plant and by counting. The traits measured on flowers are length of large sepal (LOS1), length of the small sepal (LOS2), number of sepals per flower (NSE), number of petals per flower (NPE), length of petals (LOPe), number of stamens per flower (NET), number of pistils per flower (NPI), floral peduncle length (LOPc) and number of flowers per leaf axil (NFA). Among the variables measured on the fruit, there are fruit length (LOFr), fruit width (LAFr), number of fruits per plant (NFrP), number of seeds per fruit (NGFr) and number of seeds per plant (NGP) assessed on all fruits produced per plant.

# 2.5 Data Analysis

The collected data were entered and then processed with Excel 2016 software before analyses with XIstat 2016.02 softwares. Thus, an analysis of variance (ANOVA) was performed in order to determine the characters that discriminate the different accessions of Senna obtusifolia. A correlation matrix was realised in order to observe the relationships that would exist between the characters. A Principal Component Analysis (PCA) was performed. The projection of all the characters on the planes formed by the principal components also allowed to appreciate the correlations between the agromorphological different characters. Α Hierarchical Ascending Classification (HAC) according to Ward's aggregation method using the Euclidean distance allowed the grouping of accessions. The morphological groups obtained were characterized by a Discriminant Factor Analysis (DFA) and the Newman-Keuls test of separation of means at 5% threshold was performed in order to compare the morphological performance of these groups.

# 3. RESULTS

# 3.1 Agromorphological Performance of the Studied Accessions

The analysis of variance (ANOVA) showed that among the 21 characters used, only four (4) such as small leaflet length (LOf1), small leaflet width (LAf1), length of large sepal (LOS1) and fruit width (LAFr) didn't allow to dricriminate the accessions at 5% threshold (Table 1). However, the characters plant height at maturity (HPM), length of large leaflet (LOf2), length of petals (LOPe), number of seeds per fruit (NGFr) highly discriminate the accessions at 1% threshold.

Moreover, the high values of the coefficient of variation (CVs) and coefficient of determination ( $\mathbb{R}^2$ ) (above 30%) for most of the characters indicate a very high heterogeneity within the studied material. Indeed, the values of the coefficient of determination ( $\mathbb{R}^2$ ) are high (higher or equal to 30) for all the characters. The coefficient of determination ( $\mathbb{R}^2$ ) varied from 31.80% for fruit width (LAFr) to 82% for leaves biomass (BIO).

Coefficients of variation (CVs) ranged from 6.80% for fruit length (LOFr) to 48.90% for small sepal length (LOS2). CVs were high (CVs higher than 30%) for the characters number of days to emergence (NJL) (46.20%), leaves biomass (BIO) (33.90%), large sepal length (LOS1) (38.30%), small sepal length (LOS2) (48.90%), number of fruits per plant (NFrP) (32.2%) and number of seeds per plant (NGP) (32.3%).

Variability was observed in the number of the leaflets on the three first leaves. Thus, for the number of the leaflets of the first three (03) leaves, the majority of accessions (92.85%) had the first leaf with two pairs of leaflets and the following leaves with three pairs of leaflets or five leaftlets (Fig. 1).

According to the reproductive organs, 75.71% of the accessions have solitary flower in the leaf axils (Fig. 2A). Some accessions (15.71%) present a pair of solitary flowers in the same leaf axil (Fig. 2B). However, there are accessions with three (8.57%) (Fig. 2C), four and five solitary flowers in the same leaf axil (Fig. 2D). Sometimes, all of the variant of these arrangement are observed in the same plant. The flowers have five sepals of unequal size (3 large and 2 small), five petals and ten stamens of which four are long, three short and three reduced. Most flowers have one recurved pistil (98%) (Fig. 3A). However, some accessions have flowers with 2 or 3 pistils (Fig. 3B).

### 3.2 Correlation between Quantitative Traits

Pearson correlation matrix (Table 2) shows several significant correlations between the studied characters at 5% threshold. Thus, the number of days at flowering (NJF) is negatively correlated with the number of primary branches (PRN) (r = -0.281), fruit length (LOFr) (r = -0.244), number of fruits per plant (NFrP) (r = -0.361) and number of grains per plant (GPN) (r = -0.323). However, the number of primary branches (NRP) is positively correlated with the number of fruits per plant (NFrP) (r = 0.483), the number of grains per plant (NGP) (r = 0.352) and leaves biomass (BIO) (r = 0.279).

| Table 1. Agromorphologica | performance of the studied accessions for 21 of | uantitative traits |
|---------------------------|---|--------------------|
|                           |   |                    |

| Variable  | Mini    | Maxi     | Mean     | CV (%) | R² (%) | F     | Pr > F   |
|-----------|---------|----------|----------|--------|--------|-------|----------|
| NJL       | 3.000   | 16.000   | 4.952    | 46.200 | 74.100 | 5.794 | < 0.0001 |
| NJF       | 39.000  | 72.000   | 53.138   | 12.900 | 80.000 | 8.116 | < 0.0001 |
| HPM (cm)  | 50.000  | 140.667  | 102.474  | 18.000 | 45.500 | 1.695 | 0.004    |
| DTG (mm)  | 9.417   | 21.010   | 14.254   | 15.300 | 75.800 | 6.343 | < 0.0001 |
| NRP       | 10.000  | 23.000   | 16.024   | 15.200 | 63.500 | 3.524 | < 0.0001 |
| LOF (cm)  | 9.000   | 14.600   | 12.291   | 09.200 | 64.500 | 3.689 | < 0.0001 |
| LOf1 (cm) | 2.033   | 4.333    | 3.355    | 11.600 | 40.200 | 1.363 | 0.063    |
| LOf2 (cm) | 3.467   | 5.833    | 4.706    | 10.700 | 47.000 | 1.802 | 0.002    |
| LAf1 (cm) | 1.633   | 3.433    | 2.640    | 12.500 | 37.400 | 1.211 | 0.171    |
| LAf2 (cm) | 2.300   | 5.067    | 3.117    | 11.700 | 43.100 | 1.537 | 0.017    |
| LPE (cm)  | 3.367   | 7.067    | 5.176    | 15.700 | 56.400 | 2.624 | < 0.0001 |
| BIO (g)   | 22.630  | 217.300  | 84.250   | 33.900 | 82.000 | 9.225 | < 0.0001 |
| LOS1 (cm) | 0.567   | 4.900    | 0.766    | 38.300 | 34.600 | 1.075 | 0.355    |
| LOS2 (cm) | 0.267   | 2.433    | 0.431    | 48.900 | 41.900 | 1.461 | 0.030    |
| LOPe (cm) | 0.967   | 1.833    | 1.200    | 08.000 | 44.400 | 1.621 | 0.008    |
| LOPc (cm) | 1.567   | 3.533    | 2.482    | 15.200 | 49.200 | 1.965 | 0.000    |
| LOFr (cm) | 12.333  | 19.600   | 15.784   | 06.800 | 52.700 | 2.257 | < 0.0001 |
| LAFr (cm) | 0.233   | 0.400    | 0.340    | 21.200 | 31.800 | 0.948 | 0.593    |
| NFrP      | 53.000  | 305.000  | 141.029  | 32.200 | 75.300 | 6.174 | < 0.0001 |
| NGFr      | 18.000  | 32.000   | 26.348   | 09.600 | 47.100 | 1.806 | 0.002    |
| NGP       | 698.000 | 7379.000 | 3651.140 | 32.300 | 69.500 | 4.624 | < 0.0001 |

Legend: NJL: number of days to emerge; NJF: number of days to flowering; HPM: height of plant at maturity; DTG: stem diameter; NRP: number of primary branches; LOF:length of the leaf; LOf1: small leaflet length; LOf2: large leaflet length; LAf1: small leaflet width; LAf2: large leaflet width; LPE: petiole length; BIO: Leaves biomass; LOS1: length large sepal; LOS2: length of the small sepal; LOPe: length of the petal; LOPc: length of the floral peduncle; LOFr: length of fruit; LAFr: width of fruit; NFrP: number of fruits per plant; NGFr: number of seeds per fruit; NGP: number of seeds per plant; CV: coefficient of variation; R<sup>2</sup>: coefficient of determination, Maxi: maximum; Mini: minimum




Fig. 1. Number of leaflets of the three first leaves (A : First leaf with two pairs of leaflets; B: Two first leaves with two pairs of leaflets; C: Presence of two pairs, three pairs and five leaflets on the same plant)




Fig. 2. Number of flowers per leaf axil (A: One flower per axil; B: Two flowers per axil; C: Three flowers per axil; D: Five flowers per axil)




Fig. 3. Number of pistils per flower (A: one pistil; B: two pistils; C: three pistils)

# 3.3 Structuring of the Diversity

### 3.3.1 Agromorphological diversity

The results of the Principal Component Analysis (ACP) revealed that the first four axes explain 73.884% of the total variability (Fig. 4). Indeed, axis 1 with 30.615% of the total inertia, is positively associated with the characters stem diameter (DTG) (r = 0.598), number of primary

branches (NRP) (r = 0.586), leaf length (LOF) (r = 0.505), leaves biomass (BIO) (r = 0.648), floral peduncle length (LOPc) (r = 0.703), fruit length (LOFr) (r = 0.537), and number of fruits per plant (NFrP) (r = 0.735). But, this axis is negatively associate to the character number of days to flowering (NJF) (r = -0.496). Axis 2 with 19.345% of inertia, is positively associated with leaf length (LOF) (r= 0.767), petiole length (LPE) (r = 0.880) and fruit width (LAFr) (r = 0.585).

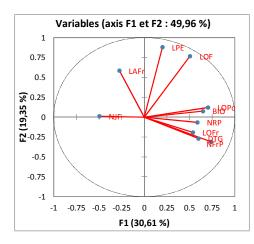


Fig. 4. Projection of the measured variables in the plan 1/2 of the analysis of principal components (APC)

Table 2. Pearson correlation matrix between the studied characters

| Variables | NJL    | NJF    | HPM    | DTG    | NRP    | LOF   | LOf1  | LOf2   | LAf1   | LAf2   | LPE    | BIO    | LOS1   | LOS2   | LOPe   | LOPc   | LOFr   | LAFr   | NFrP  | NGFr  | NGP |
|-----------|--------|--------|--------|--------|--------|-------|-------|--------|--------|--------|--------|--------|--------|--------|--------|--------|--------|--------|-------|-------|-----|
| NJL       | 1      |        |        |        |        |       |       |        |        |        |        |        |        |        |        |        |        |        |       |       |     |
| NJF       | 0.218  | 1      |        |        |        |       |       |        |        |        |        |        |        |        |        |        |        |        |       |       |     |
| HPM       | -0.070 | 0.197  | 1      |        |        |       |       |        |        |        |        |        |        |        |        |        |        |        |       |       |     |
| DTG       | -0.212 | 0.127  | 0.414  | 1      |        |       |       |        |        |        |        |        |        |        |        |        |        |        |       |       |     |
| NRP       | -0.104 | -0.293 | 0.029  | 0.349  | 1      |       |       |        |        |        |        |        |        |        |        |        |        |        |       |       |     |
| LOF       | 0.006  | -0.127 | 0.257  | 0.170  | 0.211  | 1     |       |        |        |        |        |        |        |        |        |        |        |        |       |       |     |
| LOf1      | -0.053 | -0.258 | 0.334  | 0.190  | 0.072  | 0.729 | 1     |        |        |        |        |        |        |        |        |        |        |        |       |       |     |
| LOf2      | -0.191 | -0.229 | 0.242  | 0.237  | 0.032  | 0.683 | 0.917 | 1      |        |        |        |        |        |        |        |        |        |        |       |       |     |
| LAf1      | -0.028 | -0.190 | 0.386  | 0.309  | 0.095  | 0.688 | 0.859 | 0.836  | 1      |        |        |        |        |        |        |        |        |        |       |       |     |
| LAf2      | -0.139 | -0.161 | 0.370  | 0.236  | 0.043  | 0.612 | 0.809 | 0.818  | 0.814  | 1      |        |        |        |        |        |        |        |        |       |       |     |
| LPE       | 0.048  | 0.074  | 0.216  | 0.000  | 0.008  | 0.772 | 0.512 | 0.408  | 0.427  | 0.357  | 1      |        |        |        |        |        |        |        |       |       |     |
| BIO       | -0.339 | -0.198 | 0.157  | 0.312  | 0.279  | 0.342 | 0.433 | 0.473  | 0.383  | 0.321  | 0.159  | 1      |        |        |        |        |        |        |       |       |     |
| LOS1      | -0.054 | -0.123 | -0.070 | -0.049 | 0.127  | 0.104 | 0.136 | 0118   | 0.079  | 0.108  | 0.035  | 0.010  | 1      |        |        |        |        |        |       |       |     |
| LOS2      | -0.088 | -0.281 | 0.022  | -0.073 | -0.126 | 0.033 | 0.147 | 0.170  | 0.106  | 0.130  | -0.036 | -0.078 | 0.605  | 1      |        |        |        |        |       |       |     |
| LOPe      | -0.228 | -0.381 | -0.134 | 0.175  | 0.025  | 0.086 | 0.190 | 0.279  | 0.190  | 0.180  | -0.157 | 0.257  | 0.077  | 0.077  | 1      |        |        |        |       |       |     |
| LOPc      | -0.083 | -0.519 | 0.166  | 0.249  | 0.282  | 0.363 | 0.270 | 0.232  | 0.306  | 0.189  | 0.168  | 0.307  | 0.166  | 0.158  | 0.406  | 1      |        |        |       |       |     |
| LOFr      | -0.316 | -0.244 | 0.027  | 0.274  | -0.012 | 0.114 | 0.200 | 0.253  | 0.135  | 0.147  | -0.053 | 0.376  | -0.019 | -0.056 | 0.388  | 0.332  | 1      |        |       |       |     |
| LAFr      | -0.067 | -0.040 | -0.037 | -0.338 | -0.071 | 0.160 | 0.008 | -0.089 | -0.092 | -0.062 | 0.279  | -0.171 | 0.041  | 0.084  | -0.195 | -0.129 | -0.184 | 1      |       |       |     |
| NFrP      | -0.231 | -0.361 | 0.024  | 0.529  | 0.483  | 0.140 | 0.280 | 0.356  | 0.282  | 0.276  | -0.080 | 0.296  | 0.050  | -0.020 | 0.331  | 0.339  | 0.344  | -0.246 | 1     |       |     |
| NGFr      | -0.279 | -0.065 | -0.009 | -0.021 | -0.121 | 0.115 | 0.164 | 0.184  | 0.107  | 0.140  | 0.077  | 0.098  | 0.064  | -0.118 | 0.182  | 0.012  | 0589   | 0.008  | 0.119 | 1     |     |
| NGP       | -0.240 | -0.323 | -0.024 | 0.461  | 0.352  | 0.169 | 0.380 | 0.461  | 0.360  | 0.321  | -0.052 | 0.328  | 0.063  | -0.014 | 0.291  | 0.235  | 0.403  | -0.196 | 0.881 | 0.361 | 1   |

Legend: in bold: significant correlations; NJL: number of days to emergence; NJF: number of days to flowering; HPM: plant height at maturity; DTG: stem diameter; NRP: number of primary branches; LOF: leaf length; LOf1: small leaflet length; LOf2: large leaflet length; LAf1: small leaflet width; LAf2: large leaflet width; LPE: petiole length; BIO: leaves biomass; LOS1: large sepal length; LOS2: small sepal length; LOPe: petal length; LOPc: length of the floral peduncle; LOFr: fruit length; LAF1: fruit width; NFrP: number of fruits per plant; NGFr: number of seeds per fruit; NGP: number of seeds per plant.

### 3.3.2 Structuring of the accessions

The Hierarchical Ascending Classification (HAC) gives a structuring of the 70 accessions of *Senna obtusifolia* (L.) in three groups (Fig. 5) without taking into account their geographical origin, with an inter-class variance of 77.22% and an intraclass variance of 22.78%.

### 3.3.3 Groups characteristics

The Wilkin's Lambda test indicate that the 3 groups are guite distinct entities at 5% threshold. The results of the analysis of variance, and the Newman-Keuls test at 1% threshold indicate that the characters fruit length (LOFr) (P-value = 0.000), number of fruits per plant (NFrP) (P-value < 0, 0001), number of seeds per plant (NGP) (Pvalue < 0.0001), stem diameter (DTG) (P-value = 0.001) and length of large leaflet (LOf2) (P-value = 0.008) significantly discriminate the groups. Furthermore, the relationship of the groups with the axes of Discrimination Factor analysis (Fig. 6) shows that group 1 and 3 are opposite and correlated to the axis 1. As for group 2, it is located between group 1 and 3 and correlated to axis 2.

The group 1 is formed by accessions with low agronomic performance. These accessions have a reduced number of primary branches and low leaves biomass. They produce few fruits that are

shorter but wider, few seeds and flower late. The group 2 is composed of accessions with average agronomic performance. These accessions have an average number of primary branches and leaf biomass. They have an average fruit length, number of fruits per plant and number of seeds per plant. The group 3 includes accessions with better agronomic performances. Thus, the accessions of this group have high number of primary branches and high leaves biomass. They produce many long but thin fruits with many seeds. They flower earlier.

# 4. DISCUSSION

The analysis of variance reveals the existence of an agromorphological variability within the studied collection of Senna obtusifolia in Burkina Faso. Indeed, the high values of the coefficient of determination and the coefficient of variation recorded for most of the studied characters show the existence of heterogeneity within the collection that could be attributed to the genotypic expression of the different accessions. Moreover, since the species is still wild, it has not been subjected to pressures of selection. According to [12,13], management practices though empirical selection are widely known to have consequences on the level of genetic diversity and the evolution of the plant species by reducing their variability.

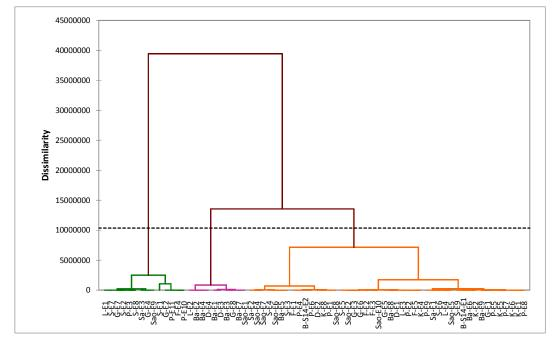


Fig. 5. Dendrogram from the hierarchical ascending classification (HAC) of the collection of *Senna obtusifolia* (L.)

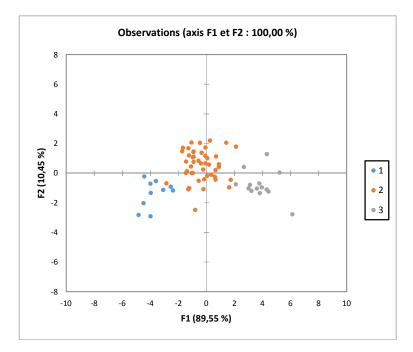


Fig. 6. Representation in the plan 1/2 of DFA of the groups formed by HAC

The variability observed in the number of the leaflets on the three first leaves corroborate those [14,15] who found two pairs of leaflets for the first leaf and three pairs for the others or alternated leaves with two to three pairs of leaflets. These criteria could be used to range the accessions in several morphotypes. Indeed, according to the number of leaflets three morphotypes could be identified in the studies accessions. The first morphotype has first leaf with two pairs of leaflets and the other leaves with three pairs of leaflets. The second morphotype has the two first leaves with two pairs of leaflets, the others with three pairs of leaflets. The third morphotype has the first leaf with two pairs of leaflets, the second with three pairs of leaflets, the third leaf with two pairs of leaflets, the other leaves formed by an alternation of two pairs, three pairs and five leaflets.

According to the number of flowers in the leaf axils, three morphotypes have been also identified. A first morphotype with solitary flowers in the leaf axils, a second morphotype with solitary or paired flowers in the leaf axils and a third morphotype with solitary, paired, triple, quadruple or quintuple flowers in the leaf axils of the same plant. The two first morphotypes agree with the results of [16] according to which the flowers are arranged solitary or in pairs in the axils of the leaves. However, the third morphotype differs from these results by the presence of flowers arranged by triple, quadruple, quintuple in the leaf axils. This difference could be justified by the genotypic difference between accessions of *Senna obtusifolia* from Burkina Faso and elsewhere.

The results of this study concerning flowers that have ten stamens of which three reduced, four short and three large and have also a recurved pistil are in accordance with those of [17,18]. However, the presence of morphotypes with some flowers with two (02) or three (03) pistils differ from the results of previous studies. This difference could be explained by the nature of the material studied. Indeed, according to [19.20]. accessions from spontaneous populations keep their wild characters, while those from cultivated populations tend to acquire other characteristics that differentiate them from spontaneous populations. Moreover, all of our accessions were collected from the wild, so this would indicate the existence of high variability within the spontaneous population of Senna obtusifolia.

The negative correlation between the number of days to flowering (NJF) and the variables number of primary branches (NRP), length of fruit (LOFr), number of fruits per plant (NFrP) and number of seeds per plant (NGP) observed, show that morphotypes with short reproduction cycle have

high number of primary branches and high yields of leaves, fruits and seeds. This suggests that selection should be oriented towards earlier flowering accessions that produce more leaves as well as seeds. This low performance of the long-cycle accessions of *Senna obtusifolia* would be due, on the one hand, to the port of the plant, which bears less branching, and on the other hand, to rainfall deficiencies observed during the trial which therefore, didn't allow a full expression of their potentialities. Similar results were observed by [21] on *Solanum aethiopicum* (L.) in Burkina Faso.

The structuring of the studied accessions into three agromorphological groups independently of their origin could be justified by the existence of significant intra-accession variability in the collection areas. These results corroborate those of [22,23] on Corchorus olitorius and [20] on Cleome Gynandra (L.). The existence of variability is essential for varietal improvement. Thus, the variability observed within the studied accessions shows that it's possible to use them in a selection program. Moreover, the different correlations observed contribute to guide genetic improvement of this species. Finally, the accessions of the group 3 which have the best agronomic performances could be used in future breeding program.

# 5. CONCLUSION

The agromorphological characterization revealed the existence of several discriminating characters reflecting the existence of high variability within the collection of Senna obtusifolia studied. This variability was structured in three morphological groups independently of the areas of collection. Numerous significant and interesting correlations were noted between several characters, notably the number of primary branches. leaves biomass and the number of seeds per plant. The study also shows the existence of a significant gene control on the expression of the traits, expressed by a high coefficient of determination. A particular interest could be focused on the accessions of group 3, due to their high agronomic performance. The agromorphological parameters being under the influence of the environment, it is therefore necessary to refine the variability obtained at the end of this study by using molecular markers.

# **COMPETING INTERESTS**

Authors have declared that no competing interests exist.

### REFERENCES

- Pasternak DL, Woltering A, Nikiema D, Senbeto D, Fatondji J, Ndjeunga J. Domestication of Senna obtusifolia, an important leafy vegetable for the Sahel. ISHS Acta Horticulturae 752 : International Conference on Indigenous Vegetables and Legumes. Prospectus for Fighting Poverty, Hunger and Malnutrition; 2007. Available:https://doi.org/10.17660/Acta-Hortic.2007.752
- Shailesh MK. Pharmacognostical studies on the leaves of Cassia obtusifolia Linn. Asian J. Plant Sci. Res. 2012;4:421-427.
- 3. Toury J, Giorgi R, Favier JC, Savina JF. Aliments de l'ouest africain : tables de composition. Annales de la nutrition et de l'alimentation. 1967;21:73-127.
- Eklu-Natey RD, Balet A. Pharmacopée Africaine Dictionnaire et Monographies multilingues du potentiel Médical des plantes africaines. Afrique de l'Ouest. Édition d'en bas-Traditions et Médecines. 2012;2.

ISBN, 978-2-8290-0433-9.

- Abakar IL, Guira F, Tapsoba F, Zongo C, Abdoullahi Hissein O, Tidjani A, Savadogo A. Le kawal, un condiment à base de feuilles fermentées de Senna obtusifolia: technologies et valeurs nutritionnelles. Af. J. Food Agric. Nutri. Dev. 2019;19(2): 14244-14260.
- Dansi A, Adjatin A, Adoukonou-Sagbadja HH, Faladé V, Yédomonhan P, Vodouhè R, et al. Biodiversité des Legumes feuilles Traditionnels consommés au Bénin. 2008;157.

ISBN: 978 -99919 -68 -63 -6.

- Thiombiano A, Kampmann D. Atlas de la biodiversité de l'Afrique de l'Ouest, Tome II: Burkina Faso, Ouagadougou et Frankfurt/Main; 2010.
- 8. BUNASOLS. Resultats d'analyse du sol; 2019.
- Sawadogo B, Bationo-Kando P, Sawadogo N, Kiebre Z, Kiebre M, Nanema KR, Traore RE, et al. Variation, correlation and heritability of interest characters for selection of african eggplant. African Crop Science Journal. 2015;24(2):213–221.
- Kiebre M, Bationo/Kando P, Kiebre Z, Sawadogo M, Sawadogo N, Sawadogo B, Nanema RK, Traore RE. Evaluation agromorphologique d'accessions de corète potagère (*Corchorus olitorius*. L) du Burkina Faso. International Journal of

Innovation and Applied Studies. 2016; 14(1):198-209.

- Kiebre Z, Bationo/Kando P, Sawadogo N, Kiebre M, Sawadogo B, Traore RE, Sawadogo M, Zongo JD. Évaluation de la diversité agromorphologique d'une collection de *Cleome gynandra* L. du Burkina Faso. Journal of Applied Biosciences. 2017;118:11768-11780.
- Missihoun AA, Agbangla C, Adoukonou-Sagbadja H, Ahanhanzo C, Vodouhè R. Gestion traditionnelle et statut des ressources génétiques du sorgho (*Sorghum bicolor* (L.) Moench) au Nord-Ouest du Bénin. Int. J. Biol. Chem. Sci. 2012;6(3):1003-1018.
- Vom Brocke K, Christinck A, Weltzien ER, Presterl T, Geiger HH. Farmer's seed systems and management practices determine pearl millet genetic diversity patterns in semiarid regions of India. Crop Sci. 2003;43:1680-1689.
- 14. Johnson DE. Les adventices en riziculture en Afrique de l'ouest. 1997;312.
- Mackey AP, Miller EN, Palmer WA. Sicklepod in Sicklepod (Senna obtusifolia). Department of Natural Resources and Mines, Queensland; 1997. ISBN: 0724272585.
- 16. Merlier H, Montégut J. Adventices tropicales. 1982;490.
- 17. Gottsberger G, Silberbauer-Gottsberger I. Evolution of flower structures and pollination in neotropical Cassiinae Caesalpiniaceae species. Phyton (Horn). 1988;28:293-320.

- Irwin HS, Barneby RC. 1 The American Cassinae. A synoptical revision of Leguminosae tribe Cassieae subtribe Cassiinae in the New World. Memoirs of the New York Botanical Garden. 1982; 35:252-255.
- Ghosh KR, Wongkaew A, Sreewongchai T, Nakasathien S, Phumichai C. Assessment of Genetic Diversity and Population Structure in Jute (*Corchorus* spp.) using Simple Sequence Repeat (SSR). Kasetsart J. (Nat. Sci.). 2014;48(1):83–94.
- Kiebré Z, Bationo/Kando P, Sawadogo N, Sawadogo M, Zongo JD. Selection of phenotypic interest for the cultivation of the plant *Cleome gynandra* L. in vegetable gardens in Burkina Faso. Journal of Experimental Biology and Agricultural Sciences. 2015;3(3):288-297.
- Sawadogo B. Diversité génétique de l'aubergine africaine (Solanum aethiopicum (L.) subsp kumba) du Burkina Faso. Thèse de Doctorat Unique, Université de Ouagadougou (Burkina Faso). 2018;128.
- Benor S, Blattner FR, Demissew S, Hammer K. Collection and ethnobotanical investigation of Corchorus species in Ethiopia: Potential leafy vegetables for dry regions. Genet. Resour. Crop. 2009; 57(2):293–306.
- Adebo HO, Ahoton LE, Quenum F, Ezin V. Agro-morphological Characterization of *Corchorus olitorius* Cultivars of Benin. Annual Research & Review in Biology. 2015;7(4):229-240.

© 2021 Nacambo et al.; This is an Open Access article distributed under the terms of the Creative Commons Attribution License (http://creativecommons.org/licenses/by/4.0), which permits unrestricted use, distribution, and reproduction in any medium, provided the original work is properly cited.

> Peer-review history: The peer review history for this paper can be accessed here: https://www.sdiarticle5.com/review-history/76767